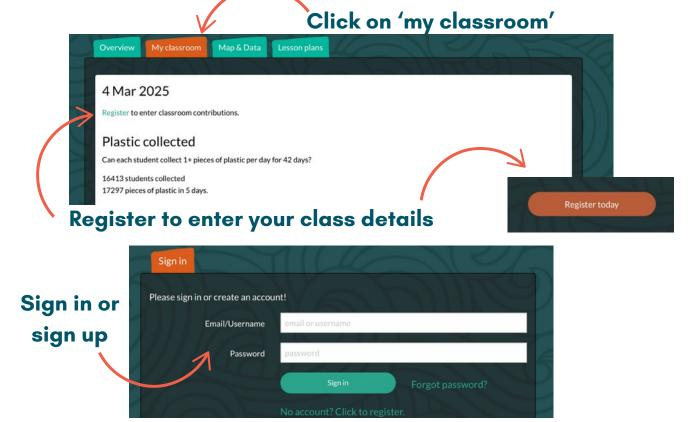


The 21 Day Challenge was created as we want every child in Aotearoa learning about our beautiful moana/ocean, and we thought what better way then making fun lesson plans to make teachers jobs as easy as possible. It's a win - win!

To get started click on the 21 Day Challenge icon





22 Challenge! TEACHER GUIDE

Name of your kura / school

ABOUT SUPPORTERS TEACHER/PAR	ENT?				
DEEAN Challenge	We can show you Please start typing the name	our class details so tha Ir classroom in the list of your school, then select it from the lis	it î	All Assign Chall- deos ment enge M	
Overview My classroom	show schools on the map tha School	t have been selected from the list.			
3 Mar 2025 Use this page each day to log data		of your classroom, then select it from th ou can create it by clicking on "Create ne Classroom	ew".	roup totals growing.	
You can also upload photos or sho Go to the Map & Data tab to see	Students	0 Submit	0		
Challenge / (No school se	elected) / (No class	sroom selected)		Update your class details	

Number of students in your class

Classroom name

3 Mar 20	025				
	uz J each day to log data of how much i	rubbish your tamariki nicks un	You will be able to see up	ur class/group totals growing	
	pload photos or short videos here			an classification for any for any for any for	
	& Data tab to see how other cla				2.7
ou to the Map	to bare the to see now other the	size an ound restean ou and doin	D-		
Distance		17	11/		A Date of the
A COLORED		I statistic terms that is a		ANA ANA	
Challenge	/ (No school selected) /	(No classroom select	ed)	Update your class	s details
Challenge	/ (No school selected) /	(No classroom select	ed)	Update your class	s details
	Z13 F -	(No classroom select	ed)	Update your class	s details
Data Histo	ory	-1175		P-MG-P	
Data Histo	Z13 F -	eces of plastic you have collect	ed every day. The sum of a	P-MG-P	
Data Histo	D FY uld like you to tell us how many pi nder to the New Zealand public th	eces of plastic you have collect hat every bit counts towards th	ed every day. The sum of a	P-MG-P	
Data Histo	D FY uld like you to tell us how many pi	eces of plastic you have collect	ed every day. The sum of a	P-MG-P	
Data Histo	D FY uld like you to tell us how many pi nder to the New Zealand public th	eces of plastic you have collect hat every bit counts towards th	ed every day. The sum of a	P-MG-P	

This is where you upload your plastic data Remember to upload plastic data everyday!



TEACHER GUIDE

Scroll down on my classroom and you can upload any pictures! We'll do weekly emails featuring some of our favourite pictures!

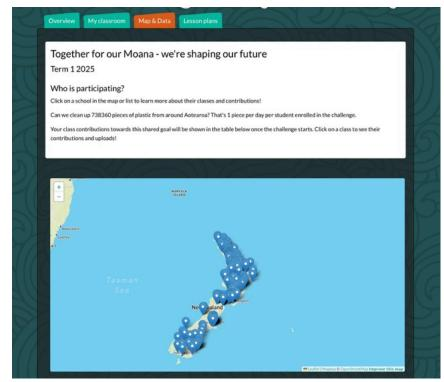
Videos shou	would like something digital to share		n upload images or send us a link to your video. cean Explorers a permanent royalty-free license to	
CE	Or paste a link Notes	https://		D
Day	File	Submit	Action	6

You can see our collective impact on the 'Overview' tab. This is super encouraging to see if we all do little actions each day we can make a HUGE difference together.

	r Moana - we're shaping our future	
Ferm 1 2025		
	as they simultaneously participate in this 21 Day guided inquiry, created by teachers for teache make a difference in your local area.	rs. It will empower
Register and contribute		
	s of all classrooms around New Zealand in the Map & Data tab. hat link into the New Zealand curriculum.	
	Plastic collected	
an each student collect 1+	pieces of plastic per day over 42 days?	
6698 students collected 16	6328 pieces of plastic in 4 days. That's 0.2 pieces of plastic per student per day!	
18000	Total Pieces Collected	
16000		
14000		
12000		
0		
10000		
8000		



Check out all the schools participating from Aotearoa on this map!!



You can scroll down on the 'maps and data' tab and see each individual classes contributions and digital uploads.

School	Class name	+ Days participated +	Total y	Pieces per student per day	Digital Uploads
Oteha Valley School	Year6	1	1539	14.9	
Albany Junior High School	8M12	2	1224	22.7	:
Westminster Christian School	22	2	1032	25.8	
Waimea Intermediate	5	2	864	14.4	
Totara Park School	Kerera	2	682	12.6	
Albany Junior High School	8K10	1	650	23.2	
Snells Beach Primary School	Puriri 1	2	538	10.8	
Whangaparaoa School	Enviro	3	475	6.6	1
Pukekohe Christian School	Year 3	2	456	9.5	
Waihi East School	Kotahitanga	1	432	6.9	
Albany Junior High School	8M23	1	364	13.5	
Tairua School	7	1	328	12.1	
Mangawhai Beach School	Room 16	1	311	10	
Parkside School	PHS1	1	311	34.6	
Oteha Valley School	Tui Year 2/3	1	257	1.9	
Milford School (Auckland)	Whanau Pohutukawa	1	257	2.6	
Albany Junior High School	8710	1	249	9.6	
Oteha Valley School	Room 29	1	246	9.5	
Green Bay Primary School	30	1	203	7.2	
St Bernadette's School (Hornby)	Room 8	2	191	3.7	
Snells Beach Primary School	Puriri 2	2	186	3.6	



These lessons are CORE lessons - these are crucial parts of the 21 Day Challenge. Please complete these ones first. They could take a few days each depending on how in-depth you go.



CORF Lesson 1/

Akoranga tahi

Healthy Oceans



Akoranga rua

Our moana in Aotearoa




Akoranga toru

Kaitiakitanga



Akoranga wha Making a difference

This is where you chose what your class wants to explore! You can chose to do whatever other lesson plans you want.



We know maths and literacy are a huge focus now... So we made it super easy to involve this in ocean learning!

INTEGRATED MATHS AND LITERACY LEARNING

linked to the ocean and other ideas in the 21 day challenge







MATHS



Sea creature size Rubbish problem (measurement) (multiplication)

Lunchbox maths (Problem Solving, calculating the average, multiplication)

Figure it out lessons linked to the moana / ocean



Literacy - Maui and the giant fish and the fisherman

Story - Read and Respond Story - Read and Respond





MATHS

Snapper maths

(percentages and fractions)



MATHS

Visualising NZ's sea size

(fractions)



NZ's Protected Ocean How big is one milli

And if you're super busy and only have 15ish minutes,


these snapshot lessons are perfect!





TEACHER GUIDE

Here is an example of a lesson plan. All the pictures in the lesson plans are linked so you can click and go to the video/ resource.



A new update this year is that all the core lessons have slideshows that can be used instead of the lesson plans. This is so you have the option to put it on a screen with your whole class!



Have the best time! Please share with any other teachers or parents you know. Our goal is to have every child in primary and intermediate school in Aotearoa participate in a 21 Day Challenge at some point in their school life. Riley + Steve